Graphing

How many in each group?




1	2	3	4	5	6	7	8	9	10


2.


3.

Find the Pattern

Figure out the pattern on each line. Paste the picture that completes the pattern from the choices on the last line of the next page.







Cut apart the strip below to fill in the rest of the patterns by gluing in the correct picture:

